#### www.thinkSRS.com

# **Synthesized Function Generators**

DS360 — Ultra-low distortion function generator



- 10 mHz to 200 kHz frequency range
- ·<-100 dBc distortion (to 20 kHz)</pre>
- Sine, square, white and pink noise
- 20  $\mu$ Vpp to 40 Vpp output range
- Linear and log frequency sweeps
- 25 ppm frequency accuracy
- SPDIF/EIAJ & AES-EBU outputs (opt.)
- Balanced and unbalanced outputs
- RS-232 and GPIB interfaces

### DS360 Function Generator

The performance of a low-distortion analog source and the precision of direct digital synthesis (DDS) is combined in the DS360. With less than 0.001 % total harmonic distortion (THD), 25 ppm frequency accuracy, and a broad range of features including sweeps and bursts, the DS360 is the ideal source for audio frequency applications.

#### **Ultra-Low Distortion and Noise**

Unlike conventional RC oscillators, the DS360 uses digital signal processing and a precision 20-bit D/A converter to provide better than -100 dB distortion over the audio frequency range. With its DDS architecture, the DS360 has the features and flexibility of a contemporary synthesized function generator. Careful shielding and board layout keep the output noise to a minimum, making the DS360 the instrument of choice for audio research and development, manufacturing, and automated testing.

#### **Frequency Stability**

Low-distortion analog sources have impressive THD specifications, but suffer with poor frequency accuracy and resolution. The DS360 delivers 0.0025 % frequency accuracy over its entire frequency range. It has 6-digit frequency resolution from 1 mHz to 200 kHz, and a steady 25 ppm frequency stability. You can actually dial in 123,456 Hz from the front panel and have it mean something!





phone: (408)744-9040 www.thinkSRS.com

#### Waveforms

The DS360 generates clean sine waves and square waves, as well as a two-tone signal for IMD testing. The two-tone signal is defined as either two sine waves, or a sine wave and a square wave. Both frequency and amplitude are independently set for the two waves allowing standard two-tone formats like SMPTE, DIM and CCIF to be generated. In addition to standard waveforms, the DS360 outputs white noise, pink noise and band-limited white noise.

#### **Audio Outputs**

All functions and parameters are easily set using the frontpanel keypad and spin knob. A wide variety of amplitude units including Vrms, Vpp, dBV, dBm and dBrel can be selected. Front-panel outputs including XLR, BNC and dual banana jacks assure compatibility with any system. The outputs can be configured as balanced or unbalanced, with amplitudes from 20.0  $\mu$ Vpp to 80.0 Vpp (balanced), and 10.0  $\mu$ Vpp to 40.0 Vpp (unbalanced). Chassis ground and output common banana jacks are also provided. Rear-panel digital outputs (opt.) conform to AES-EBU and SPDIF/EIAJ. An XLR jack is provided for the AES-EBU output, and both fiber optic and coaxial connectors are provided for the SPDIF/EIAJ output.

#### **Sweeps and Bursts**

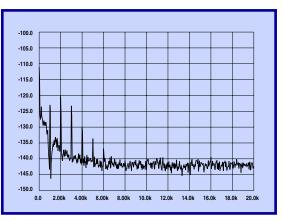
Unlike single frequency analog sources, the DS360 generates low-distortion frequency sweeps over its entire frequency range. Linear and log sweeps are set between 10 mHz and 200 kHz with sweep times between 0.3 ms and 100 s. Sweeps can be single-shot or repetitive, and the instrument can sweep both up and down in frequency. The DS360 provides outstanding amplitude flatness (0.5 % up to 20 kHz) during frequency sweeps, and has a TTL level sweep marker output for synchronizing external equipment.

The DS360 also creates tone bursts of sine waves and square waves. The number of ON cycles, repetition rate, and the OFF amplitude level can all be adjusted. Sweeps and bursts may be triggered from the internal rate generator or an external trigger, or they can be externally gated.

#### **Computer Control**

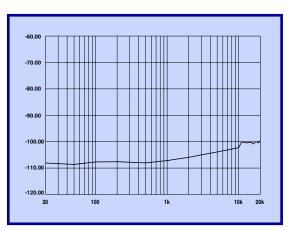
The DS360 is designed for benchtop use as well as automated testing. With standard IEEE-488.2 (GPIB) and RS-232

interfaces, the DS360 is fully programmable—a feature seldom found in low-distortion sources. All instrument functions can be controlled or queried through the computer interfaces.



THD vs. Frequency (Hz)

Residual distortion for a 1 kHz, 28 Vrms (balanced) sine wave after passing through a non-distorting notch filter to attenuate the fundamental.



*THD*+*N* vs. *Frequency* (*Hz*)





phone: (408)744-9040 www.thinkSRS.com

# **DS360 Specifications**

#### Waveforms

#### Sine

Frequency range	0.01 Hz to 200.000 kHz
THD (1 Vrms unbalanced, 2 Vrms balanced)	
(<5 kHz)	-110 dB (typ.), -106 dB (max.)
(5 to 20 kHz)	-104 dB (typ.), -100 dB (max.)
(20 to 40 kHz)	-100 dB (typ.), -96 dB (max.)
(40 to 100 kHz)	-90 dB (typ.), -85 dB (max.)
(100 to 200 kHz)	-76 dB (typ.), -68 dB (max.)
THD (10 Vrms unbalan	ced, 20 Vrms balanced)
(<5.0 kHz)	-109 dB (typ.), -105 dB (max.)
(5 to 20 kHz)	-103 dB (typ.), -99 dB (max.)
(20 to 40 kHz)	-98 dB (typ.), -93 dB (max.)
(40 to 100 kHz)	-88 dB (typ.), -83 dB (max.)
(100 to 200 kHz)	-76 dB (typ.), -68 dB (max.)

#### Square

Frequency range Rise time Even harmonics

0.01 Hz to 200 kHz 1.3 µs < -60 dBc (to 20 kHz)

#### White Noise

Bandwidth Flatness Crest factor DC to 200 kHz <1.0 dB, 1 Hz to 100 kHz 11 dB

#### **Pink** Noise

Bandwidth 10 Hz to 200 kHz Flatness <3.0 dB (20 Hz to 20 kHz) (measured using 1/3 oct. analysis) Crest factor 12 dB

#### **Bandwidth Limited Noise**

Bandwidth	100 Hz, 200 Hz, 400 Hz, 800 Hz,
	1.6 kHz, 3.2 kHz, 6.4 kHz, 12.8 kHz,
	25.6 kHz, 51.2 kHz, 102.4 kHz
Center frequency	0 Hz to 200.0 kHz
	(200 Hz increments)
Flatness (in band)	<1.0 dB
Crest factor	
Baseband	12 dB (0 Hz center frequency)
Non-baseband	15 dB

#### Two-Tone

Type Sine frequency Square frequency Square resolution SFDR

Sine-sine, sine-square 0.01 Hz to 200 kHz 0.1 Hz to 5 kHz 2 digits >90 dB

#### Sine or Square Burst

On cycles	0
Repetition rate	1
Triggering	I
	e
Off level	0
Off resolution	0
Max. off attenuation	_
	_

).5, 1 to 65534 cycles to 65535 cycles nternal, external, single-shot, externally gated 0.0 % to 100.0 % (of on level) ).1 % -90 dBc (1 kHz) -70 dBc (10 kHz) -50 dBc (100 kHz)

#### White or Pink Noise Burst

On time	10 μs to 599.9 s
Repetition time	20 µs to 600 s
Triggering	Internal, external, single-shot,
	externally gated
Off level	0.0 % to 100.0 % (of on level)
Resolution	0.1 %

#### Sine or Square Sweep

Туре	Linear or logarithmic
Range	0.01 Hz to 200.000 kHz
Rate	0.1 Hz to 3.1 kHz
Resolution	2 digits
Flatness	±0.1 dB (1 %)

#### Frequency

.

```
Resolution
Accuracy
```

6 digits or 10 mHz (whichever is greater) 25 ppm (0.0025 %) + 4 mHz (20 °C to 40 °C)

#### Amplitude

Unbalanced outputs	5.0 $\mu$ Vpp to 14.4 Vpp (50 $\Omega$ load )
	5.0 $\mu Vpp$ to 20.0 Vpp (600 $\Omega$ load )
	10.0 $\mu$ Vpp to 40.0 Vpp (Hi-Z load )
Balanced outputs	10 $\mu Vpp$ to 28.8 Vpp (50 $\Omega$ load )
	10 $\mu Vpp$ to 28.8 Vpp (150 $\Omega$ load )
	$10 \ \mu Vpp$ to $40.0 \ Vpp$ (600 $\Omega$ load )
	20 µVpp to 80.0 Vpp (Hi-Z load )
Resolution	4 digits or 1 $\mu$ V, whichever is
	greater (Vpp or Vrms),
	0.1 dB (dBm or dBV)
Accuracy	±0.1 dB (1 %)
Noise (broadband)	(for a 1 kHz sine wave into Hi-Z load)
<12.6 mVpp	$<4 \text{ nV}/\sqrt{\text{Hz}}$
12.6 mVpp to 126 mVpp	<7.5 nV/\Hz
126 mVpp to 1.26 Vpp	<15 nV/\/Hz
1.26 Vpp to 40 Vpp	<150 nV/√Hz

#### Offset



phone: (408)744-9040 www.thinkSRS.com

# **DS360 Specifications**

Unbalanced output

Balanced output Resolution  $\begin{array}{l} 0 \ to \ \pm 7.4 \ VDC \ (50 \ \Omega \ load \ ) \\ 0 \ to \ \pm 10.0 \ VDC \ (600 \ \Omega \ load \ ) \\ 0 \ to \ \pm 20.0 \ VDC \ (Hi-Z \ load \ ) \\ Not \ active \\ 3 \ digits \end{array}$ 

Accuracy (all except pink noise)  $1 \% \pm 25 \text{ mV} (\text{Vp} + \text{offset} > 0.63 \text{ V})$   $1 \% \pm 2.5 \text{ mV} (0.63 \text{ V} > \text{Vp} + \text{offset} > 0.063 \text{ V})$   $1 \% \pm 250 \mu\text{V} (63 \text{ mV} > \text{Vp} + \text{offset} > 6.3 \text{ mV})$  $1 \% \pm 25 \mu\text{V} (\text{Vp} + \text{offset} < 6.3 \text{ mV})$ 

 $\begin{array}{l} (pink \ noise) \\ 1 \ \% \ \pm \ 200 \ mV \ (Vp + offset > 0.63 \ V) \\ 1 \ \% \ \pm \ 20 \ mV \ (0.63 \ V > Vp + offset > 0.063 \ V) \\ 1 \ \% \ \pm \ 2 \ mV \ (63 \ mV > Vp + offset > 6.3 \ mV) \\ 1 \ \% \ \pm \ 200 \ \muV \ (Vp + offset < 6.3 \ mV) \\ \end{array}$ 

#### Outputs

Balanced and unbalanced
Floating BNCs, banana plugs and
XLR jack
$50 \ \Omega \pm 3 \ \%$
$150 \Omega \pm 2 \%$
$600 \ \Omega \pm 1 \%$
Hi-Z (50 $\Omega \pm 3\%$ )
$50 \Omega \pm 3 \%$
$600 \ \Omega \pm 1 \%$
Hi-Z (25 $\Omega \pm 1 \Omega$ )
±40 VDC (max.)

#### **Digital Output (opt.)**

Output types

Sample rate Accuracy Output waveforms AES-EBU (balanced XLR) S/PDIF (RCA phone jack and optical) 32.0 kHz, 44.1 kHz and 48.0 kHz ±100 ppm Sine, two-tones (dual sine waves)

0.01 Hz to 14.5 kHz
0.01 Hz to 20.0 kHz
0.01 Hz to 20.0 kHz
6 digits or 1 mHz (which ever
is greater)
0 % to 100 %
0.00001 %
16 to 20 (AES-EBU)
16 (S/PDIF)
TTL level (same frequency
and phase as output)
TTL pulse marks burst (TTL high
for ON time)
TTL pulse starts sweep or burst

Sweep

#### General

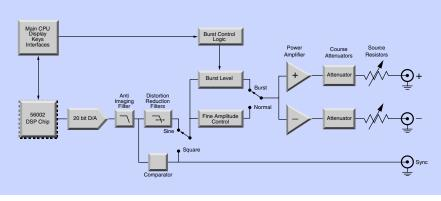
Computer interfaces	GPIB and RS-232. All instrument functions can be controlled.
	functions can be controlled.
Size	$17" \times 3.5" \times 16.25"$ (WHD)
Weight	17 lbs.
Power	50 W, 100/120/220/240 VAC,
	50/60 Hz
Warranty	One year parts and labor on defects
	in materials and workmanship

TTL high activates gated burst

TTL pulse marks beginning of sweep

## **Ordering Information**

DS360	Low-distortion function generator	\$2795
Option 01	Digital audio output	\$495
O360RM	Rack mount kit	\$85





DS360 block diagram